LEARNING TO GENERATE MUSIC WITH SENTIMENT

Lucas N. Ferreira

University of California, Santa Cruz Department of Computational Media

Jim Whitehead

University of California, Santa Cruz Department of Computational Media

ABSTRACT

Deep Learning models have shown very promising results in automatically composing polyphonic music pieces. However, it is very hard to control such models in order to guide the compositions towards a desired goal. We are interested in controlling a model to automatically generate music with a given sentiment. This paper presents a generative Deep Learning model that can be directed to compose music with a given sentiment. Besides music generation, the same model can be used for sentiment analysis of symbolic music. We evaluate the accuracy of the model in classifying sentiment of symbolic music using a new dataset of video game soundtracks. Results show that our model is able to obtain good prediction accuracy. A user study shows that human subjects agreed that the generated music has the intended sentiment, however negative pieces can be ambiguous.

1. INTRODUCTION

Music Generation is an important application domain of Deep Learning in which models learn musical features from a dataset in order to generate new, interesting music. Such models have been capable of generating high quality pieces of different styles with strong short-term dependencies ¹ [2]. A major challenge of this domain consists of disentangling these models to generate compositions with given characteristics. For example, one can't easily control a model trained on classical piano pieces to compose a tense piece for a horror scene of a movie. Being able to control the output of the models is specially important for the field of Affective Music Composition, whose major goal is to automatically generate music that is perceived to have a specific emotion or to evoke emotions in listeners [19]. Applications involve generating soundtracks for movies and video-games [18], sonification of biophysical data [3] and generating responsive music for the purposes of music therapy and palliative care [9].

Recently, Radford et al. [13] showed that a generative Long short-term memory (LSTM) neural network can

© Lucas N. Ferreira, Jim Whitehead. Licensed under a Creative Commons Attribution 4.0 International License (CC BY 4.0). Attribution: Lucas N. Ferreira, Jim Whitehead. "Learning to Generate Music With Sentiment", 20th International Society for Music Information Retrieval Conference, Delft, The Netherlands, 2019.

learn an excellent representation of sentiment (positivenegative) on text, despite being trained only to predict the next character in the Amazon reviews dataset [6]. When combined to a Logistic Regression, this LSTM achieves state-of-the-art sentiment analysis accuracy on the Stanford Sentiment Treebank dataset and can match the performance of previous supervised systems using 30-100x fewer labeled examples. This LSTM stores almost all of the sentiment signal in a distinct "sentiment neuron", which can be used to control the LSTM to generate sentences with a given sentiment. In this paper, we explore this approach with the goal of composing symbolic music with a given sentiment. We also explore this approach as a sentiment classifier for symbolic music.

In order to evaluate this approach, we need a dataset of music in symbolic format that is annotated by sentiment. Even though emotion detection is an important topic in music information retrieval [7], it is typically studied on music in audio format. To the best of our knowledge, there are no datasets of symbolic music annotated according to sentiment. Therefore, we created a new dataset composed of 95 MIDI labelled piano pieces (966 phrases of 4 bars) from video game soundtracks. Each piece is annotated by 30 human subjects according to a valence-arousal (dimensional) model of emotion [15]. The sentiment of each piece is then extracted by summarizing the 30 annotations and mapping the valence axis to sentiment. The same dataset also contains another 728 non-labelled pieces, which were used for training the generative LSTM.

We combine this generative LSTM with a Logistic Regression and analyse its sentiment prediction accuracy against a traditional classification LSTM trained in a fully-supervised way. Results showed that our model (generative LSTM with Logistic Regression) outperformed the supervised LSTM by approximately 30%. We also analysed the generative capabilities of our model with a user study. Human subjects used an online annotation tool to label 3 pieces controlled to be negative and 3 pieces controlled to be positive. Results showed human annotators agree the generated positive pieces have the intended sentiment. The generated negative pieces appear to be ambiguous, having both negative and positive parts.

We believe this paper is the first work to explore sentiment analysis in symbolic music and it presents the first disentangled Deep Learning model for music generation with sentiment. Another contribution of this paper is a labelled dataset of symbolic music annotated according to sentiment. These contributions open several direction for

¹ Supporting strong long-term dependencies (music form) is still an open problem.

future research, specially music generation with emotions as both a multi-class problem and as a regression problem. Moreover, these methods could be applied to create soundtrack generation systems for films, video games, interactive narratives, audio books, etc.

2. RELATED WORK

This paper is related to previous work on Affective Algorithmic Music Composition, more specifically to works that process music in symbolic form in order to generate music with a given emotion. A common approach for this problem consists of designing a rule-based system to map musical features to a given emotion in a categorical or dimensional space [19]. For example, Williams et al. [18] propose a system to generate soundtracks for video games where each game's scene graph (defining all the possible branching of scenes in the game) is annotated according to a valence-arousal model. A second-order Markov model is used to learn melodies from a dataset and are then transformed by a rule-based system to fit the annotated emotions in the graph. Davis and Mohammad [4] follow a similar approach in TransPose, a system that composes piano melodies for novels. TransPose uses a lexiconbased approach to automatically detect emotions (categorical model) in novels and a rule-based technique to create piano melodies with these emotions.

There are a few other approaches in the literature to compose music with a given emotion. Scirea et al. [16] recently presented a framework called MetaCompose designed to create background music for games in real-time. MetaCompose generates music by (i) randomly creating a chord sequence from a pre-defined chord progression graph, (ii) evolving a melody for this chord sequence using a genetic algorithm and (iii) producing an accompaniment for the melody/chord sequence combination. Monteith et al. [10] approaches Affective Algorithmic Music Composition from a Machine Learning perspective to learn melodies and rhythms from a corpus of music labeled according to a categorical model of emotion. Individual Hidden Markov models and n-grams are trained for each category to generate pitches and underlying harmonies, respectively. Rhythms are sampled randomly from examples of a given category.

Deep Learning models have recently achieved high-quality results in music composition with short-term dependencies [2]. These models normally are trained on a corpus of MIDI files to predict the next note to be played based on a given note. In general, these models can't be manipulated to generate music with a given emotion. For example, in the system DeepBach, Hadjeres et al. [5] use a dependency network and a Gibbs-like sampling procedure to generate high-quality four-part chorales in the style of Bach. Roberts et at. [14] train recurrent variational autoencoder (VAEs) to reproduce short musical sequences and with a novel hierarchical decoder they are able to model long sequences with musical structure for both individual instruments and a three-piece band (lead, bass, and drums).

The majority of the deep learning models are trained

to generate musical scores and not performances. Oore et al. [11] tackles this problem by training an LSTM with a new representation that supports tempo and velocity events from MIDI files. This model was trained on the Yamaha e-Piano Competition [1], which contains MIDI captures of ~1400 performances by skilled pianists. With this new representation and dataset, Oore et al. [11] generated more human-like performances when compared to previous models.

3. MODEL

We propose a Deep Learning method for affective algorithmic composition that can be controlled to generate music with a given sentiment. This method is based on the work of Radford et al. [13] which generates product reviews (in textual form) with sentiment. Radford et al. [13] used a single-layer multiplicative long short-term memory (mL-STM) network [8] with 4096 units to process text as a sequence of UTF-8 encoded bytes (character-based language modeling). For each byte, the model updates its hidden state of the mLSTM and predicts a probability distribution over the next possible byte.

This mLSTM was trained on the Amazon product review dataset, which contains over 82 million product reviews from May 1996 to July 2014 amounting to over 38 billion training bytes [6]. Radford et al. [13] used the trained mLSTM to encode sentences from four different Sentiment Analysis datasets. The encoding is performed by initializing the the states to zeros and processing the sequence character-by-character. The final hidden states of the mLSTM are used as a feature representation. With the encoded datasets, Radford et al. [13] trained a simple logistic regression classifier with L1 regularization and outperformed the state-of-the-art methods at the time using 30-100x fewer labeled examples.


By inspecting the relative contributions of features on various datasets, Radford et al. [13] discovered a single unit within the mLSTM that directly corresponded to sentiment. Because the mLSTM was trained as a generative model, one can simply set the value of the sentiment unit to be positive or negative and the model generates corresponding positive or negative reviews.

3.1 Data Representation

We use the same combination of mLSTM and logistic regression to compose music with sentiment. To do this, we treat the music composition problem as a language modeling problem. Instead of characters, we represent a music piece as a sequence of words and punctuation marks from a vocabulary that represents events retrieved from the MIDI file. Sentiment is perceived in music due to several features such as melody, harmony, tempo, timbre, etc [7]. Our data representation attempts to encode a large part of these features ² using a small set of words:

• "n_[pitch]": play note with given pitch number: any integer from 0 to 127.

² Constrained by the features one can extract from MIDI data.



t_120 v_76 d_whole_0 n_50 n_54 n_57 v_92 d_eighth n_86 . . v_84 d_quarter_1 n_81 . .

Figure 1: A short example piece encoded using our proposed representation. The encoding represents the first two time steps of the shown measure.

- "d_[duration]_[dots]": change the duration of the following notes to a given duration type with a given amount of dots. Types are breve, whole, half, quarter, eighth, 16th and 32nd. Dots can be any integer from 0 to 3.
- "v_[velocity]": change the velocity of the following notes to a given velocity (loudness) number. Velocity is discretized in bins of size 4, so it can be any integer in the set $V = 4, 8, 12, \ldots, 128$.
- "t_[tempo]": change the tempo of the piece to a given tempo in bpm. Tempo is also discretized in bins of size 4, so it can be any integer in the set $T=24,28,32,\ldots,160$.
- ".": end of time step. Each time step is one sixteenth note long.
- "\n": end of piece.

For example, Figure 1 shows the encoding of the first two time steps of the first measure of the Legend of Zelda - Ocarina of Time's Prelude of Light. The first time step sets the tempo to 120bpm, the velocity of the following notes to 76 and plays the D Major Triad for the duration of a whole note. The second time step sets the velocity to 84 and plays a dotted quarter A5 note. The total size of this vocabulary is 225 and it represents both the composition and performance elements of a piece (timing and dynamics).

4. SENTIMENT DATASET

In order to apply the Radford et al. [13] method to compose music with sentiment, we also need a dataset of MIDI files to train the LSTM and another one to train the logistic regression. There are many good datasets of music in MIDI format in the literature. However, to the best of our knowledge, none are labelled according to sentiment. Thus, we created a new dataset called VGMIDI which is

composed of 823 pieces extracted from video game soundtracks in MIDI format. We choose video game soundtracks because they are normally composed to keep the player in a certain affective state and thus they are less subjective pieces. All the pieces are piano arrangements of the soundtracks and they vary in length from 26 seconds to 3 minutes. Among these pieces, 95 are annotated according to a 2-dimensional model that represents emotion using a valence-arousal pair. Valence indicates positive versus negative emotion, and arousal indicates emotional intensity [17].

We use this valence-arousal model because it allows continuous annotation of music and because of its flexibility—one can directly map a valence-arousal (v-a) pair to a multiclass (happy, sad, surprise, etc) or a binary (positive/negative) model. Thus, the same set of labelled data permits the investigation of affective algorithmic music composition as both a classification (multiclass and/or binary) and as a regression problem. The valence-arousal model is also one of the most common dimensional models used to label emotion in music [17].

Annotating a piece according to the v-a model consists of continuously listening to the piece and deciding what valence-arousal pair best represents the emotion of that piece in each moment, producing a time-series of v-a pairs. This task is subjective, hence there is no single "correct" time-series for a given piece. Thus, we decided to label the pieces by asking several human subjects to listen to the pieces and then considering the average time-series as the ground truth. This process was conducted online via Amazon Mechanical Turk, where each piece was annotated by 30 subjects using a web-based tool we designed specifically for this task. Each subject annotated 2 pieces out of 95, and got rewarded USD \$0.50 for performing this task.

4.1 Annotation Tool and Data Collection

The tool we designed to annotate the video game soundtracks in MIDI format is composed of five steps, each one being a single web-page. These steps are based on the methodology proposed by Soleymani et al. [17] for annotating music pieces in audio waveform. First, participants are introduced to the annotation task with a short description explaining the goal of the task and how long it should take in average. Second, they are presented to the definitions of valence and arousal. In the same page, they are asked to play two short pieces and indicate whether arousal and valence are increasing or decreasing. Moreover, we ask the annotators to write two to three sentences describing the short pieces they listened to. This page is intended to measure their understanding of the valencearousal model and willingness to perform the task. Third, a video tutorial was made available to the annotators explaining how to use the annotation tool. Fourth, annotators are exposed to the main annotation page.

This main page has two phases: calibration and annotation. In the calibration phase, annotators listen to the first 15 seconds of the piece in order to get used to it and to define the starting point of the annotation circle. In the anno-




Figure 2: Screenshot of the annotation tool.

tation phase they listen to the piece from beginning to end and label it using the annotation circle, which starts at the point defined during the calibration phase. Figure 2 shows the annotation interface for valence and arousal, where annotators click and hold the circle (with the play icon) inside the v-a model (outer circle) indicating the current emotion of the piece. In order to maximize annotators' engagement in the task, the piece is only played while they maintain a click on the play circle. In addition, basic instructions on how to use the tool are showed to the participants along with the definitions of valence and arousal. A progression bar is also showed to the annotators so they know how far they are from completing each phase. This last step (calibration and annotation) is repeated for a second piece. All of the pieces the annotators listened to are MIDI files synthesized with the "Yamaha C5 Grand" soundfont. Finally, after the main annotation step, participants provide demographic information including gender, age, location (country), musicianship experience and whether they previously knew the pieces they annotated.

4.2 Data Analysis

The annotation task was performed by 1425 annotators, where 55% are female and 42% are male. The other 3% classified themselves as transgender female, transgender male, genderqueer or choose not to disclose their gender. All annotators are from the United States and have an average age of approximately 31 years. Musicianship experience was assessed using a 5-point Likert scale where 1 means "I've never studied music theory or practice" and 5 means "I have an undergraduate degree in music". The average musicianship experience is 2.28. They spent on average 12 minutes and 6 seconds to annotate the 2 pieces.

The data collection process provides a time series of valence-arousal values for each piece, however to create a music sentiment dataset we only need the valence dimension, which encodes negative and positive sentiment. Thus, we consider that each piece has 30 time-series of valence values. The annotation of each piece was preprocessed, summarized into one time-series and split into "phrases" of same sentiment. The preprocessing is intended to remove noise caused by subjects performing the task randomly to get the reward as fast as possible. The data was preprocessed by smoothing each annotation with moving average

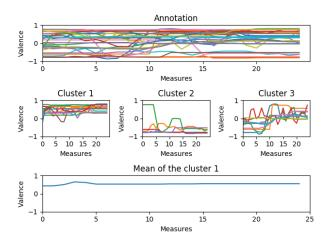


Figure 3: Data analysis process used to define the final label of the phrases of a piece.

and clustering all 30 time-series into 3 clusters (positive, negative and noise) according to the dynamic time-warping distance metric.

We consider the cluster with the highest variance to be noise cluster and so we discard it. The cluster with more time series among the two remaining ones is then selected and summarized by the mean of its time series. We split this mean into several segments with the same sentiment. This is performed by splitting the mean at all the points where the valence changes from positive to negative or vice-versa. Thus, all chunks with negative valence are considered phrases with negative sentiment and the ones with positive valence are positive phrases. Figure 3 shows an example of this three-steps process performed on a piece. All the phrases that had no notes (i.e. silence phrases) were removed. This process created a total of 966 phrases: 599 positive and 367 negative.

5. SENTIMENT ANALYSIS EVALUATION

To evaluate the sentiment classification accuracy of our method (generative mLSTM + logistic regression), we compare it to a baseline method which is a traditional classification mLSTM trained in a supervised way. Our method uses unlabelled MIDI pieces to train a generative mLSTM to predict the next word in a sequence. An additional logistic regression uses the hidden states of the generative mLSTM to encode the labelled MIDI phrases and then predict sentiment. The baseline method uses only labelled MIDI phrases to train a classification mLSTM to predict the sentiment for the phrase.

The unlabelled pieces used to train the generative mL-STM were transformed in order to create additional training examples, following the methodology of Oore et al. [11]. The transformations consist of time-stretching (making each piece up to 5% faster or slower) and transposition (raising or lowering the pitch of each piece by up to a major third). We then encoded all these pieces and transformations according to our word-based representation (see Section 3.1). Finally, the encoded pieces were shuffled and

90% of them were used for training and 10% for testing. The training set was divided into 3 shards of similar size (approximately 18500 pieces each -325MB) and the testing set was combined into 1 shard (approximately 5800 pieces -95MB).

We trained the generative mLSTM with 6 different sizes (number of neurons in the mLSTM layer): 128, 256, 512, 1024, 2048 and 4096. For each size, the generative mL-STM was trained for 4 epochs using the 3 training shards. Weights were updated with the Adam optimizer after processing sequences of 256 words on mini-batches of size 32. The mLSTM hidden and cell states were initialized to zero at the beginning of each shard. They were also persisted across updates to simulate full-backpropagation and allow for the forward propagation of information outside of a given sequence [13]. Each sequence is processed by an embedding layer (which is trained together with the mLSTM layer) with 64 neurons before passing through the mLSTM layer. The learning rate was set to $5*10^{-6}$ at the beginning and decayed linearly (after each epoch) to zero over the course of training.

We evaluated each variation of the generative mLSTM with a forward pass on test shard using mini-batches of size 32. Table 1 shows the average ³ cross entropy loss for each variation of the generative mLSTM.

mLSTM Neurons	Average Cross Entropy Loss
128	1.80
256	1.61
512	1.41
1024	1.25
2048	1.15
4096	1.11

Table 1: Average cross entropy loss of the generative mL-STM with different amount of neurons.

The average cross entropy loss decreases as the size of the mLSTM increases, reaching the best result (loss 1.11) when size is equal to 4096. Thus, we used the variation with 4096 neurons to proceed with the sentiment classification experiments.

Following the methodology of Radford et al. [13], we re-encoded each of the 966 labelled phrases using the final cell states (a 4096 dimension vector) of the trained generative mLSTM-4096. The states are calculated by initializing them to zero and processing the phrase word-by-word. We plug a logistic regression into the mLSTM-4096 to turn it into a sentiment classifier. This logistic regression model was trained with regularization "L1" to shrink the least important of the 4096 feature weights to zero. This ends up highlighting the generative mLSTM neurons that contain most of the sentiment signal.

We compared this generative mLSTM + logistic regression approach against our baseline, the supervised mLSTM. This is an mLSTM with exactly the same architecture and size of the generative version, but trained in a

fully supervised way. To train this supervised mLSTM, we used the word-based representation of the phrases, but we padded each phrase with silence (the symbol ".") in order to equalize their length. Training parameters (learning rate and decay, epochs, batch size, etc) were the same ones of the the generative mLSTM. It is important to notice that in this case the mini-batches are formed of 32 labelled phrases and not words. We evaluate both methods using a 10-fold cross validation approach, where the test folds have no phrases that appear in the training folds. Table 2 shows the sentiment classification accuracy of both approaches.

Method	Test Accuracy
Gen. mLSTM-4096 + Log. Reg.	89.83 ± 3.14
Sup. mLSTM-4096	60.35 ± 3.52

Table 2: Average (10-fold cross validation) sentiment classification accuracy of both generative (with logistic regression) and supervised mLSTMs.

The generative mLSTM with logistic regression achieved an accuracy of 89.83%, outperforming the supervised mLSTM by 29.48%. The supervised mLSTM accuracy of 60.35% suggests that the amount of labelled data (966 phrases) was not enough to learn a good mapping between phrases and sentiment. The accuracy of our method shows that the generative mLSTM is capable of learning, in an unsupervised way, a good representation of sentiment in symbolic music.

This is an important result, for two reasons. First, since the higher accuracy of generative mLSTM is derived from using unlabeled data, it will be easier to improve this over time using additional (less expensive) unlabeled data, instead of the supervised mLSTM approach which requires additional (expensive) labeled data. Second, because the generative mLSTM was trained to predict the next word in a sequence, it can be used as a music generator. Since it is combined with a sentiment predictor, it opens up the possibility of generating music consistent with a desired sentiment. We explore this idea in the following section.

6. GENERATIVE EVALUATION

To control the sentiment of the music generated by our mL-STM, we find the subset of neurons that contain the sentiment signal by exploring the weights of the trained logistic regression model. Since each of the 10 generative models derived from the 10 fold splits in Table 2 are themselves a full model, we use the model with the highest accuracy. As shown in Figure 4, the logistic regression trained with regularization "L1" uses 161 neurons out of 4096. Unlike the results of Radford et al. [13], we don't have one single neuron that stores most of the sentiment signal. Instead, we have many neurons contributing in a more balanced way. Therefore, we can't simply change the values of one neuron to control the sentiment of the output music.

We used a Genetic Algorithm (GA) to optimize the weights of the 161 L1 neurons in order to lead our mL-

³ Each mini-batch reports one loss.

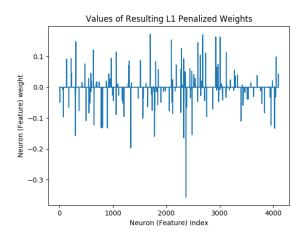


Figure 4: Weights of 161 L1 neurons. Note multiple prominent positive and negative neurons.

STM to generate only positive or negative pieces. Each individual in the population of this GA has 161 real-valued genes representing a small noise to be added to the weights of the 161 L1 neurons. The fitness of an individual is computed by (i) adding the genes of the individual to the weights (vector addition) of the 161 L1 neurons of the generative mLSTM, (ii) generating P pieces with this mLSTM, (iii) using the logistic regression model to predict these P generated pieces and (iv) calculating the mean squared error of the P predictions given a desired sentiment $s \in S = \{0,1\}$.

The GA starts with a random population of size 100 where each gene of each individual is an uniformly sampled random number $-2 \le r \le 2$. For each generation, the GA (i) evaluates the current population, (ii) selects 100 parents via a roulette wheel with elitism, (iii) recombines the parents (crossover) taking the average of their genes and (iv) mutates each new recombined individual (new offspring) by randomly setting each gene to an uniformly sampled random number $-2 \le r \le 2$.

We performed two independent executions of this GA, one to optimize the mLSTM for generating positive pieces and another one for negative pieces. Each execution optimized the individuals during 100 epochs with crossover rate of 95% and mutation rate of 10%. To calculate the fitness of each individual, we generated P=30 pieces with 256 words each, starting with the symbol "." (end of time step). The optimization for positive and negative generation resulted in best individuals with fitness 0.16 and 0.33, respectively. This means that if we add the genes of the best individual of the final population to the weights of the generative mLSTM, we generate positive pieces with 84% accuracy and negative pieces with 67% accuracy.

After these two optimization processes, the genes of the best final individual of the positive optimization were added to the weights of the 161 L1 neurons of the trained generative mLSTM. We then generated 30 pieces with 1000 words starting with the symbol "." (end of time step) and randomly selected 3 of them. The same process was repeated using the genes of the best final individual of the

negative execution. We asked annotators to label this 6 generated pieces via Amazon MTurk, using the the same methodology described in Section 4.1. Figure 5 shows the average valence per measure of each of the generated pieces.

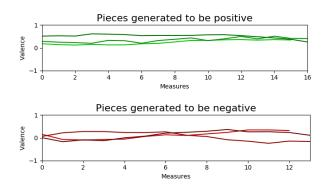


Figure 5: Average valence of the 6 generated pieces, as determined by human annotators. with least variance.

We observe that the human annotators agreed that the three positive generated pieces are indeed positive. The generated negative pieces are more ambiguous, having both negative and positive measures. However, as a whole the negative pieces have lower valence than the positive ones. This suggests that the best negative individual (with fitness 0.33) encountered by the GA wasn't good enough to control the mLSTM to generate complete negative pieces. Moreover, the challenge to optimize the L1 neurons suggests that there are more positive pieces than negative ones in the 3 shards used to train the generative mLSTM.

7. CONCLUSION AND FUTURE WORK

This paper presented a generative mLSTM that can be controlled to generate symbolic music with a given sentiment. The mLSTM is controlled by optimizing the weights of specific neurons that are responsible for the sentiment signal. Such neurons are found plugging a Logistic Regression to the mLSTM and training the Logistic Regression to classify sentiment of symbolic music encoded with the mLSTM hidden states. We evaluated this model both as a generator and as a sentiment classifier. Results showed that our model obtained good classification accuracy, outperforming a equivalent LSTM trained in a fully supervised way. Moreover, a user study showed that humans agree that our model can generate positive and negative music, with the caveat that the negative pieces are more ambiguous.

In the future, we plan to improve our model to generate less ambiguous negative pieces. Another future work consists of expanding the model to generate music with a given emotion (e.g. happy, sad, suspenseful, etc.) as well as with a given valence-arousal pair (real numbers). We also plan to use this model to compose soundtracks in real-time for oral storytelling experiences [12].

8. ACKNOWLEDGMENTS

We would like to thank Dr. Levi Lelis for the great feedback and Dr. Leonardo N. Ferreira for the support on the time series analysis. This research was supported by CNPq (200367/2015-3).

9. REFERENCES

- [1] International e-piano competition. http://www.piano-e-competition.com. Accessed: 2019-04-12.
- [2] Jean-Pierre Briot, Gaëtan Hadjeres, and François Pachet. Deep learning techniques for music generation-a survey. *arXiv preprint arXiv:1709.01620*, 2017.
- [3] Sixian Chen, John Bowers, and Abigail Durrant. 'ambient walk': A mobile application for mindful walking with sonification of biophysical data. In *Proceedings of the 2015 British HCI Conference*, British HCI '15, pages 315–315, New York, NY, USA, 2015. ACM.
- [4] Hannah Davis and Saif M Mohammad. Generating music from literature. *Proceedings of the 3rd Workshop on Computational Linguistics for Literature (CLfL)*, pages 1–10, 2014.
- [5] Gaëtan Hadjeres, François Pachet, and Frank Nielsen. Deepbach: a steerable model for bach chorales generation. In *Proceedings of the 34th International Conference on Machine Learning-Volume 70*, pages 1362–1371. JMLR. org, 2017.
- [6] Ruining He and Julian McAuley. Ups and downs: Modeling the visual evolution of fashion trends with one-class collaborative filtering. In *Proceedings of the* 25th International Conference on World Wide Web, WWW '16, pages 507–517, Republic and Canton of Geneva, Switzerland, 2016. International World Wide Web Conferences Steering Committee.
- [7] Youngmoo E Kim, Erik M Schmidt, Raymond Migneco, Brandon G Morton, Patrick Richardson, Jeffrey Scott, Jacquelin A Speck, and Douglas Turnbull. Music emotion recognition: A state of the art review. In *Proc. ISMIR*, volume 86, pages 937–952. Citeseer, 2010.
- [8] Ben Krause, Iain Murray, Steve Renals, and Liang Lu. Multiplicative LSTM for sequence modelling. *ICLR Workshop track*, 2017.
- [9] Eduardo R Miranda, Wendy L Magee, John J Wilson, Joel Eaton, and Ramaswamy Palaniappan. Brain-computer music interfacing (bcmi): from basic research to the real world of special needs. *Music & Medicine*, 3(3):134–140, 2011.
- [10] Kristine Monteith, Tony R Martinez, and Dan Ventura. Automatic generation of music for inducing emotive response. In *International Conference on Computational Creativity*, pages 140–149, 2010.

- [11] Sageev Oore, Ian Simon, Sander Dieleman, and Doug Eck. Learning to create piano performances. In NIPS 2017 Workshop on Machine Learning for Creativity and Design, 2017.
- [12] Rafael R Padovani, Lucas N Ferreira, and Levi HS Lelis. Bardo: Emotion-based music recommendation for tabletop role-playing games. In *Thirteenth Artificial Intelligence and Interactive Digital Entertainment Conference*, 2017.
- [13] Alec Radford, Rafal Jozefowicz, and Ilya Sutskever. Learning to generate reviews and discovering sentiment. *arXiv preprint arXiv:1704.01444*, 2017.
- [14] Adam Roberts, Jesse Engel, and Douglas Eck, editors. *Hierarchical Variational Autoencoders for Music*, 2017.
- [15] James A Russell. A circumplex model of affect. *Journal of personality and social psychology*, 39(6):1161, 1980.
- [16] Marco Scirea, Julian Togelius, Peter Eklund, and Sebastian Risi. Affective evolutionary music composition with metacompose. *Genetic Programming and Evolv*able Machines, 18(4):433–465, 2017.
- [17] Mohammad Soleymani, Micheal N. Caro, Erik M. Schmidt, Cheng-Ya Sha, and Yi-Hsuan Yang. 1000 songs for emotional analysis of music. In *Proceedings of the 2Nd ACM International Workshop on Crowd-sourcing for Multimedia*, CrowdMM '13, pages 1–6, New York, NY, USA, 2013. ACM.
- [18] Duncan Williams, Alexis Kirke, Joel Eaton, Eduardo Miranda, Ian Daly, James Hallowell, Etienne Roesch, Faustina Hwang, and Slawomir J Nasuto. Dynamic game soundtrack generation in response to a continuously varying emotional trajectory. In Audio Engineering Society Conference: 56th International Conference: Audio for Games. Audio Engineering Society, 2015.
- [19] Duncan Williams, Alexis Kirke, Eduardo R Miranda, Etienne Roesch, Ian Daly, and Slawomir Nasuto. Investigating affect in algorithmic composition systems. *Psychology of Music*, 43(6):831–854, 2015.